February
2024

Making friends, making a difference—together
Sumbury
S H E D

# Shedders News

## Garry passed away on the 25th. January 2024.



At a meeting in middle of 2010 Reverend Milton Oliver of Compassion North convened a meeting with Garry Pettit, Ian Baird, Trevor Dunn, Fred Lupson and Peter Rankin to start the ball rolling. On the 12<sup>th</sup> October an Interim Steering Committee was formed and Garry was appointed president.

Since then, Garry had been very involved in the shed. He made countless sets of children table and chairs, which were sold or donated to the community. He had special setups to make the table and chairs both at the shed and his home garage.

In 2018 he was the first recipient of the Hume Mens Shed Sunbury Life Membership.

Garry will be missed and our condolences go to his wife Janice and family

Using Shed Material and Equipment for personal use? Don't forget to make a donation

## president Report Febuary 2024



On Tuesday the 6<sup>th</sup> February with great sadness a significant number of Shed Members joined with family and friends to farewell Garry Pettit (Foundation President of the Hume Mens Shed Sunbury). The honor guard provided was greatly appreciated and highlighted how much Garry was liked and appreciated by the members.

On a lighter note it is good to see everyone has returned from the Xmas break revitalized and ready to take on the challenges of the new year.

The Winslow Boardroom table continues to evolve, there appears to be a need for more nativity sets, the outside bench seats are taking shape as are the wicking beds in the garden. There a number of orders for children's table and chairs as well as several repair jobs. The lean too next to the container is to be dismantled and replaced with an outdoor seating area dedicated to the Millett families generosity. The Bridgeport Milling machine is taking shape and will hopefully be commissioned in the not to distant future.

All in all we have hit the new year running. Make this the year that you get more involved in the projects upcoming and underway.

We were also please that Jimmy Moffat secured a \$1,000 donation from Sunbury Car Wash. Sunbury Car Wash has been supporting the shed for a long time by providing carwash tokens on a regular basis.

Don't wait to be asked to volunteer, offer to volunteer

#### CRACK THE CODE



6	5	0	1
4	8	9	1
0	2	5	3
9	5	3	0
5	4	6	9

One number is correct, and well places

One number is correct, and well places

Three numbers are correct, one is correctly placed

Two numbers are correct, But wrongly placed Two are wrongly places

Nothing is correct

?

?

?

?

Answer next issue of Newsletter

## MICROWAVE, SEASONING FOR WOODTURNING

So you want to microwave wood

You can dry almost any type of wood in a microwave as long as it is small enough to fit. While kindling is too large, pieces of craft wood are ideal for microwave drying. Dry green wood fresh from the tree to prepare it for turning and working. Or, use the microwave to reduce the moisture content of craft wood to keep it from shrinking and cracking as it ages.

#### Step 1

Set the microwave on its lowest setting. On most microwaves, this is "defrost" or lower. Whatever your microwave's settings, choose one that runs on roughly 200 to 360 watts.

#### Step 2

Place the wood on the outer edge of the carousel plate so that it rotates around the cavity of the microwave. Place two to three paper towels underneath the wood to absorb the moisture the wood gives off as it dries. You may place more than one piece of wood in the microwave at a time as long as they fit on the outer edge of the carousel and none of the pieces touch each other (touching pieces may ignite).

#### Step 3

Microwave the wood for 1 to 1 1/2 minutes. Never leave the wood unattended while it is drying. If you notice smoke, stop the microwave immediately.

#### Step 4

Remove the wood from the microwave with oven mitts or heavy work gloves. Place the wood on the counter to release the steam.

#### STEP 5

Lift the wood off of the counter after 30 seconds to check the amount of condensation underneath the wood. Then allow it to cool to room temperature and to release the moisture removed by the microwave.

#### STEP 6

Repeat until little the wood produces little condensation while it cools down to room temperature. Do not try to nuke away all of the condensation. If the wood is too dry, it may smoulder or ignite.

#### WARNING

Do not increase the heat in an attempt to dry the wood faster. You may burn the wood. If a piece of wood catches on fire, submerge it or leave it outside until it burns out. Do not place smoldering or flaming wood in the trash can.





## Put the elderly in Prison

We should put the elderly in prison

Because they will get a shower every day,

Video surveillance in case of problems,

3 meals every day, access to the library,

Computers, Tv, gym, doctors on site,

And free medication if needed

And they'll get

Cold meals, lights out at 7pm,

2 shows a week, live in a smaller room

And pay rent at \$2,000 a month!!

It's pretty sad that we treat prisoners
Better then the elderly

Put criminals in case homes

## Extract of Minutes of meeting 167 Tuesday 20<sup>th</sup> February 2024 9.30am

#### Minutes of previous meetings

Moved Andrew Seconded Stephen Carried

#### Correspondence

39 pieces of correspondence were dealt with including

37/ Bunnings Sausage sizzle Anzac Day yes

New Members/ Membership renewal

Garry Stone Accepted

#### **General Business**

1/ Insurance is due by end of February, Increase equipment to \$200,000 with a review once all equipment has been valued. \$28.50 per member for insurance, shed to subsidise \$3.50 per member.

Total insurance fees collected from member \$1978

Insurance premium \$28.50 per member total \$2565

Insurance equipment \$896.81

Members insurance premium for 24/25 to remain at \$25

2/ Mental Health accreditation renewal course Pete, Ted, Ian Lupson, Ian Phillips. Sarah Lungu has offered to do the course for \$800. Shed to apply for AMSA Grant -if grant is not successful than shed to fund the \$800, comprising of \$600 received from City of Hume and \$200 from our funds.

3/ Honour Board update To be completed by August 2<sup>nd</sup> to celebrate our 10 years President, Secretary, Treasurer and Life Members

4/ Review of members, do we have correct mix of activities, we seem to getting more white-collar members now.

Discussed and felt that membership is open to all, it was thought that a lot of white-collar workers enjoyed new experiences with making things.

5/ Garden relocation update. Big bed to be shifted and downsized and made into a wicker bed. Milne Matthews was acknowledged for his great work in making the 2 wicker beds installed.

6/ Purchase of new lathe

Nova Neptune 15" Benchtop Lathe \$2249

Nova Neptune 15" on stand \$2849 bed extension \$359

Motor warranty 10 years, Electronic warranty 5 years

Future wish list

Crown chisels - Narrow parting tool \$80, Side grind bowl gauge \$139, Rouching Gauge \$150 and Bowls gauge \$150

#### To be reviewed once all other machinery has been sold. Put on 5 year plan at April meeting

7/ Ratify Safeguarding Vulnerable People Policy

8/ Sale of redundant saw and thicknesser, set sale pricing for either another mens shed or for general sale.

Committee members to have a close look at the price to sell them to either another shed, club members and Facebook.

Update on the purchase of a second large vacuum cleaner. Grant approved awaiting funds to arrive in account. Possibly also look at purchasing from AEG

9/ Mailchimp Bulk email. Free package to be accepted with one month free support. Reconsider later whether to pay \$30 per month for ongoing support.

10/ Blower for inside and outside shed. Authorised to purchase AEC blower for \$300

11/ Retractable cover for Millett corner. Kevin Swaffield to further investigate and purchase with a limit of \$2500 including the 12v power supply.

12/ Sign to be made for the Millett's members corner, to be known as Millett's Rest


## Who wants to go and find Gold

Hi, This is Greg Shoesmith I am a member of the Sunbury Hume Mens Shed, I participate in Gold prospecting all around Victoria at the Golden triangle and other gold areas.


I have been prospecting for about 3 years, and was introduced to this by a mate and we now have our own UTube channel Called "GRA8 Gold Adventures". We try and go out once a week and try and find that elusive golden rock. Its exciting And adventures so you just don't know what you will find, your out in the bush, away from the hastle and stress from home duties and out in the fresh air. I am here at the shed to give the bloke's any information that they need to know,

If you want to know where to go, see Greg, pay over some cash and he will tell you where to go









Another load of timber that needs to be cut up for the SES



STAY SAFE, STAY HEALTHY

## Have you looked at our web page lately??

https://sunburymensshed.com

The web site is constantly being updated and suggestions are very welcome.

Pages on the site include;

All the Newsletters

**Photo Gallery** 

Contacts and links etc etc



## **Sustainable Energy Projects and Consulting**



SUNBURY BASED

PROFESSIONAL ENGINEERS supporting HMSS

**CONTACT US** 

RESIDENTIAL SOLAR PV ENERGY,
RESIDENTIAL BATTERIES

Special rates for members, family and friends

GREEN FINANCING AVAILABLE COMMERCIAL LIGHTING RETROFIT









Phone: 9744 5006

New and used tyres from \$25 - Repairs from \$15

100 Horne St, Sunbury 3429

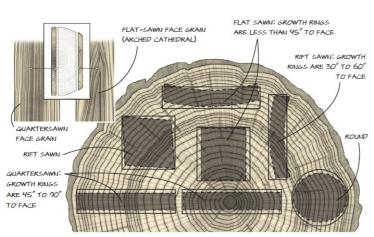
elite\_tyres@outlook.com

Wheel alignments

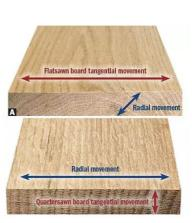
Car, 4X4, truck, bobcat, forklift and tractor repairs

## EXPANSION, CONTRACTION OF TIMBER

If you work with manufactured boards only, such as plywood or MDF, wood movement is probably not a concern for you in building furniture that lasts. Solid wood will however move forever and one must find



ways cope with this.



TYPE OF LUMBER CUT AND SHRINKAGE

#### Step 1. Measure the board's width.

- Know that wider boards expand and contracts more than narrow ones
- Wood expands and contracts mostly across its width

#### Step 2: Find the average yearly change in moisture content.

- Wet air expands wood, dry air shrinks it.
- Use a moisture meter to note the highest moisture content (MC) in your wet season and the lowest in your dry season.
- Subtract the smaller number from the larger one to find the yearly change. Most climate-controlled houses change 3 percent to 4 percent MC during a year.

## Step 3: Determine the dimensional change coefficient of the species.

- Dimensional Change Coefficient:: A number that reflects how much a certain species of wood will change in width.
- Formula works only when wood is between 6 percent and 14 percent moisture, but this is a fair range for furniture.
- First, determine if your board is mostly flatsawn (F/S) or quartersawn (Q/S). Few boards are entirely one or the other, so make a best guess. The best place to look is in the
- end grain (see drawing at right).
- Now look up the right number in the chart of common species.
- Step 4: Do the math.

**HMSS** 

Multiply the width of the board (in inches) by the annual change in MC (highest annual MC minus lowest). Then multiply the result by the number from the chart.

**Example:** The workbench in this issue is 24" wide. The annual change in moisture in our shop is 3 percentage points (12 percent minus 9 percent). The top is mostly Q/S yellow pine (the numbers from the chart are .00176 and .00263).


So our equations are:

Q/S: 24 x 3 x .00176 = .127" (about 1/8") F/S: 24 x 3 x .00263 = .189" (about 3/16")













Kevin Wood Dieter Jankovic

Nicolas Gemno Dennis Bannan

Ron Moysey Natale Perri

Wayne Tanner Ian Lupson

Jon Fettes

Geoffrey Moulder

Andrew Wilson

Sheddy for the month January/Febuary

Garry Stone



Morris, an 82 year-old man, went to the doctor to get a physical.

A few days later, the doctor saw Morris walking down the street with a gorgeous young woman on his arm.

A couple of days later, the doctor spoke to Morris and said: "You're really doing great, aren't you?"

Morris replied: "Just doing what you said, Doc. Get a hot mamma and be cheerful."

The doctor said: "I didn't say that. I said, You've got a heart murmur - be careful."

## **Contact List**

President Dale Wilkes

Vice President Ian Phillips

Secretary Albert Achterberg

Assistant Secretary David Balfour

Treasurer Peter Canning

Assistant Treasurer Nic Germano

General Committee Ted Riley

General Committee Kevin Wood

General Committee Kevin Swaffield

General Committee Andrew Tait

General Committee Stephen King

Woodwork Coordinator Peter Hobbs

Woodwork Coordinator Fred Parnis

Woodwork Coordinator Barry Kelly

OHS Assistant Barry Kelly

Editor Norm Ripp

Sponsorship Jim Moffat

Grants Andrew Wilson

Electrical Maintenance Kevin Wood

Garden Area Barry Burbridge

Metal Fabrication...(Fitting & turning)

Trevor Dunn

## **Shed Details**

This Newsletter is produced by Hume Men's Shed (Sunbury) Inc.

158 Evans Street Sunbury, 3429,

- Email: mensshedsunbury@gmail.com
- Website: www.sunburymensshed.com

Phone No is 0459266840



## 2023/2024 COMMITTEE



Albert Achterberg



**Ass. Secretary David Balfour** 



Gen. Committee **Kevin Woods** 



Gen. Committee Kevin Swaffield



**President Dale Wilkes** 



**Vice President** Ian Phillips





Ass. Treasurer Nic Germano



Gen. Committee **Ted Riley** 



Gen. Committee Stephen King



Gen. Committee **Andrew Tait** 



**Ex Officio** Milton Oliver

# Sunbury Men's Shed Proudly Acknowledge Supporters for 2023/2024

REGENERATE ENGINEERING
BUNNINGS SUNBURY
AUSSIE BROADBAND
CITY OF HUME
JOSH BULL MP
COMPASSION NORTH
KFC
NEXTRA SUNBURY NEWSAGENCY
ELITE TYRES
SUNBURY CAR WASH

## **Advertising/Sponsors**

If you are a business that wishes to advertise or promote its service(s) or products, please contact us.

We have a Sponsorship Package which may suit you.

## HUME MENS SHED SUNBURY IS A MEMBER OF



